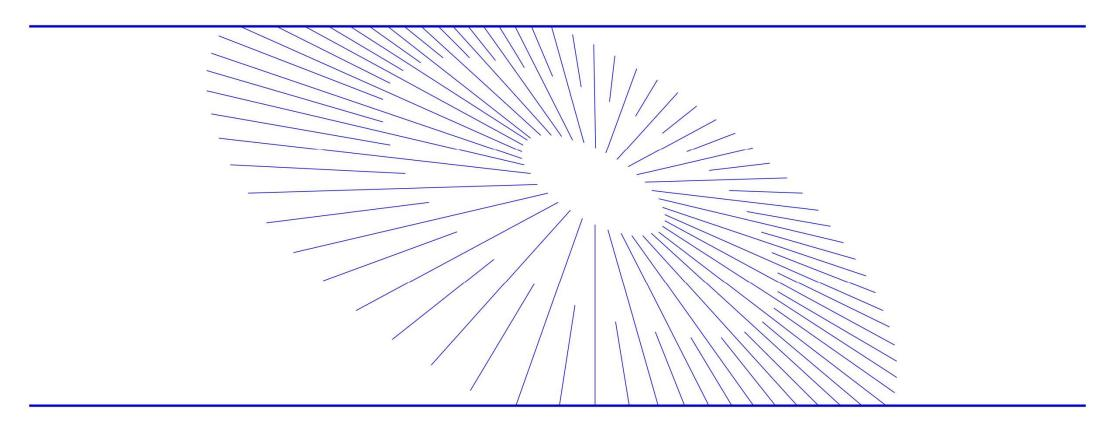
# Smart Construction Simulation 2024.11.12(Schedule) About the Release Version





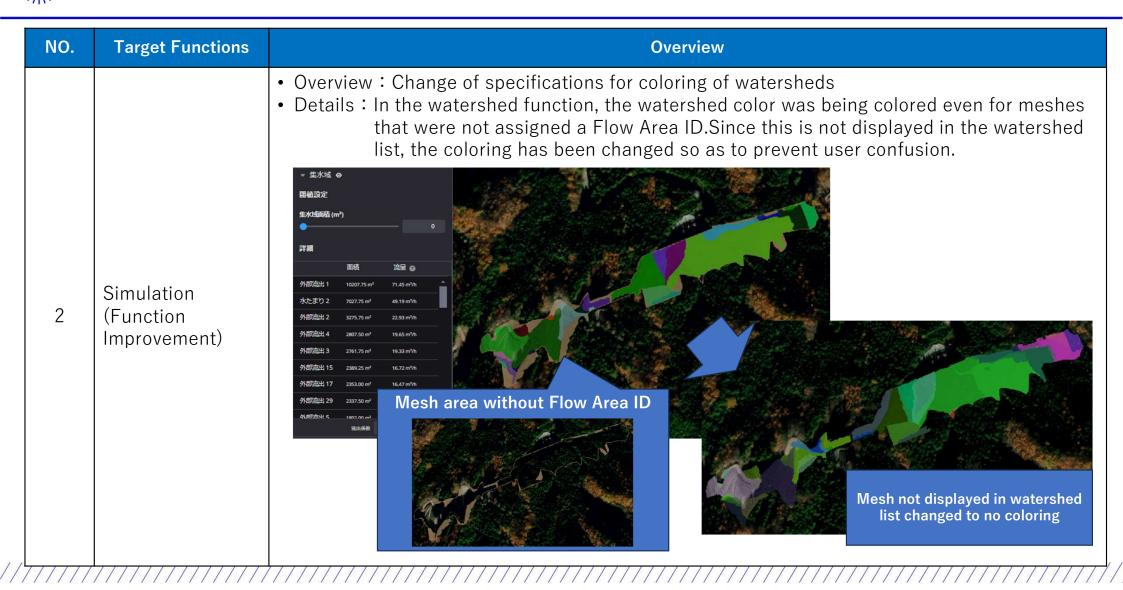
### **EARTHBRAIN** Release Item List

- We are pleased to announce the release of updates to "Smart Construction Simulation" with the following schedule and content.
- Due to system maintenance, the relevant services will not be available during the following dates. (\*The release schedule, time, and contents are subject to change depending on the situation. Please understand this in advance.)

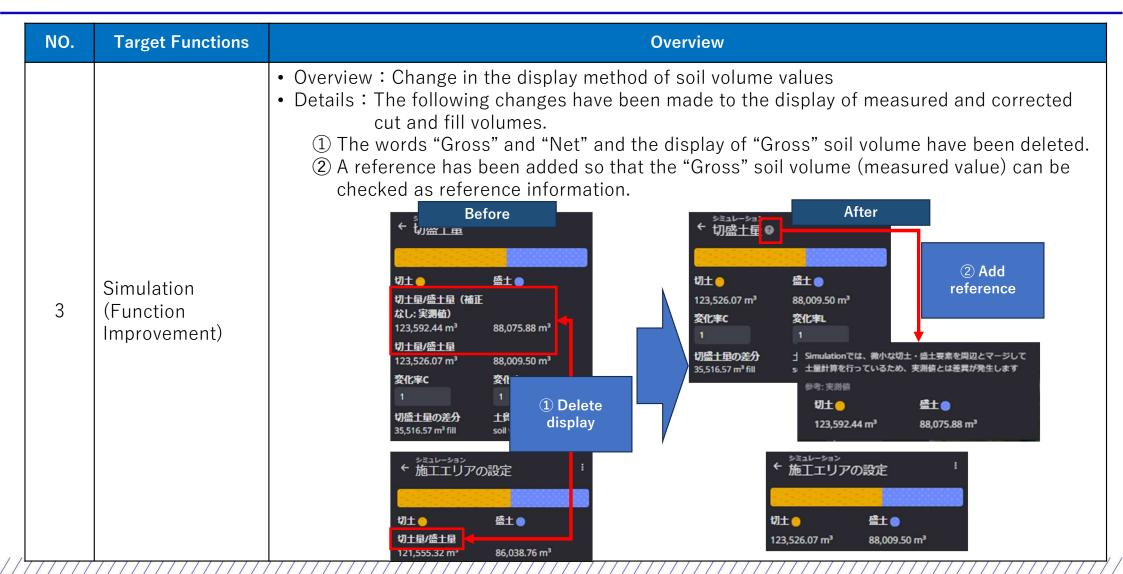
Schedule: Tuesday, November 12 (Japan time) 7:00 p.m. - 12:00 p.m.

NO.	Target Functions	Over	view
<ul> <li>Overview: Fixed an issue where the corresponding "puddle/outflow" was not highlight the catchment list white the corresponding "Puddles/outflow" was hidden would not highlight the corresponding "Foundation of the corresponding "Foundation of the corresponding of the co</li></ul>		t was selected  selecting the catchment list while	
1	Simulation (Bug Repair)	** 水たまり外部流出 ©   ** 水水まり外部流出 ©   ** 水水まり外部流出 ©   ** 水水は ©	* 大たまり外部流出   10   * 大のち   10   * 大のも   1





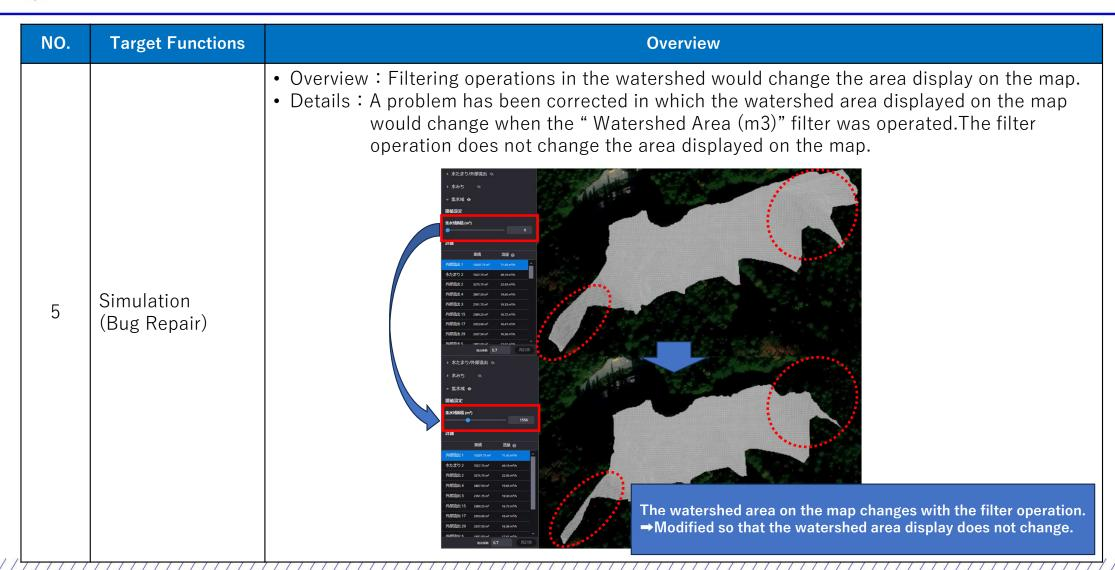




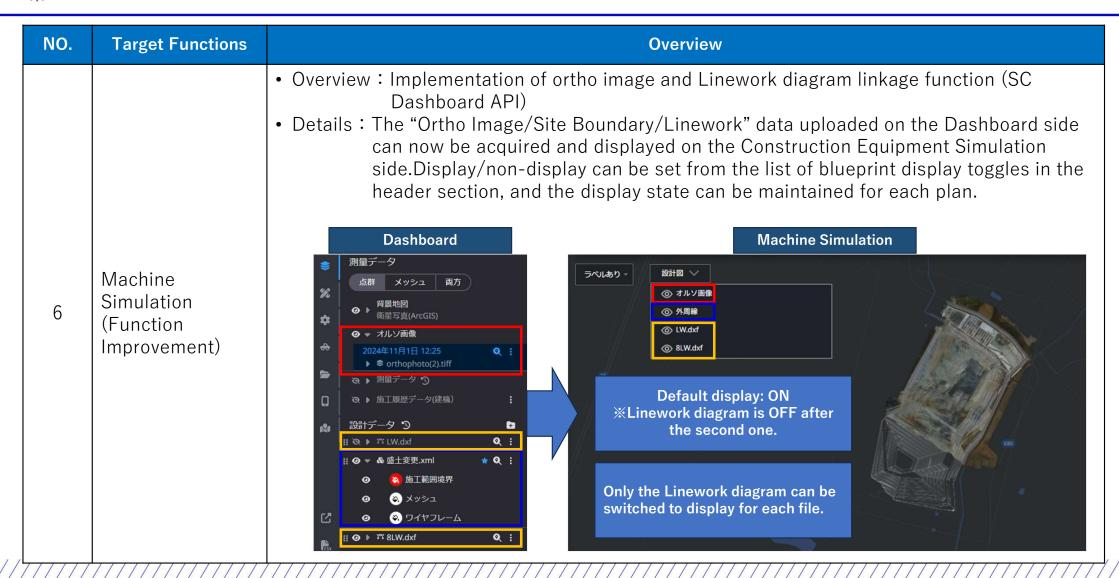
## **ЖЕАКТИВКАІП** Release Item List

NO.	Target Functions	Ove	erview
		<ul> <li>Overview: Watershed filters and maximum v</li> <li>Details: A problem has been corrected in who match the maximum value displayed</li> <li>Before</li> <li>集水域 ②</li> </ul>	nich the filter for "Watershed Area (m3)" did r
4	Simulation (Bug Repair)	間値設定	閾値設定
		集水域面積 (m²) ————————————————————————————————————	集水域面積 (m²)
		詳細	詳細
		面積 流量 ②	面積 流量 ②
		外部流出 1 10207.75 m² 71.45 m³/h	外部流出 1 10207.75 m² 71.45 m³/h
		水たまり 2 Maximum value does not match	Repair to match the maximum value.











NO.	Target Functions	Overview
	Machine Simulation (Function Improvement)	<ul> <li>Overview: Implementation of the ability to select a round trip route when adding a runway</li> <li>Details: When adding a runway, it is now possible to select "same route/separate route" for the outbound and inbound routes. Previously, only the same route could be used when adding a run, but now it is possible to add a run with a different route.</li> <li>Outward / return different route</li> <li>Attack</li> </ul>
7		使用または郵便番号を入力
/////		Separate outbound/return routes  Outward/return trips are made along the same route.



NO.	Target Functions	Overview	
		<ul> <li>Overview:</li> <li>Details: A problem has been corrected in which calculations were completed normally when the period of a calculation result greatly exceeded the construction period during simple calculation. When the period is exceeded, a warning dialog box is displayed and the calculation is terminated.</li> </ul>	
8	Machine Simulation (Bug Repair)	2024/10/28 ~ 2024/12/10  The construction period is exceeded, but it ends normally.	
		Modified to display a warning dialog when the period is exceeded and to terminate the calculation.	



